## ENSIGN 3407





Terminals	
С	
1	
2	

		R

+ P

-A

L

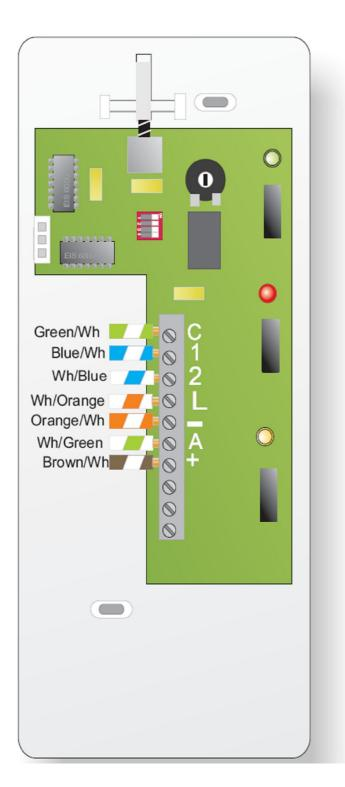
## **IMPORTANT NOTE :**


1) Before replacing the handset make note of the wires to each terminal on the existing unit (an easy way is to cut each core off leaving a piece of the insulation in place with colour visible) twist unused cores together (so you know they are not used, <u>do not</u> short them out).

2) Some older systems will have cable with one coloured core and a solid white core in this case mark each core with a marker or tape.

3) Some systems may have <u>loop on wiring</u>, you will have 2 cables into your handset (make sure any joins remain, as these may be serving other flats on the system).

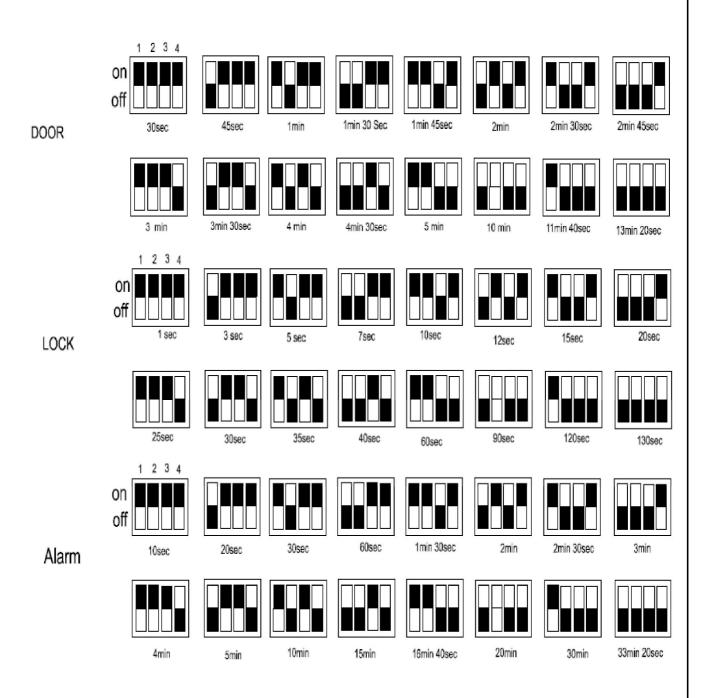
## EIS 3407 Handset Connections





Green/White	С
Blue/White	1
White/Blue	2
White/Orange	L
Orange/White	-
White/Green	А
Brown White Bir	+

## Switch setting chart



Switches shown in white.

